ChemComm

Chemical Communications

www.rsc.org/chemcomm

RSC Publishing is a not-for-profit publisher and a division of the Royal Society of Chemistry. Any surplus made is used to support charitable activities aimed at advancing the chemical sciences. Full details are available from www.rsc.org

IN THIS ISSUE

ISSN 1359-7345 CODEN CHCOFS (46) 6061-6248 (2008)



Cover

See Martin Schröder et al., pp. 6108-6110. Hydrogen adsorption is enhanced within a porous anionic framework via cation exchange. Image reproduced by permission of Sihai Yang, Xiang Lin, Alexander J. Blake, K. Mark Thomas, Peter Hubberstey, Neil R. Champness and Martin Schröder from Chem. Commun., 2008, 6108.



Inside cover See Paul F. Kelly et al., pp. 6111-6113. Imaging of inkjet traces or fingerprints (on a range of media, such as the glass vial shown) can be brought about by polymerisation of disulfur dinitride. Image reproduced by permission of Paul F. Kelly, Roberto S. P. King and Roger J. Mortimer from Chem. Commun., 2008, 6111.

CHEMICAL TECHNOLOGY

T89

Drawing together research highlights and news from all RSC publications, Chemical Technology provides a 'snapshot' of the latest applications and technological aspects of research across the chemical sciences, showcasing newsworthy articles and significant scientific advances.

Chemical Technology

December 2008/Volume 5/Issue 12

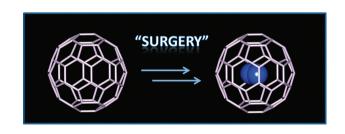
www.rsc.org/chemicaltechnology

FEATURE ARTICLES

6083

Surgery of fullerenes

Michihisa Murata, Yasujiro Murata and Koichi Komatsu* Recent attempts at the synthesis of endohedral fullerenes by organic reactions, so-called "molecular surgery" methods, are surveyed. An effective route to "suture" an opening was established to realize a new endohedral fullerene, H₂@C₆₀. Further development of this operation as well as the properties and reactions of H₂@C₆₀ are summarized. Also the application of the encapsulated H₂ molecule as an NMR probe for the study of aromaticity of ionic fullerenes is described.



FDITORIAL STAFF

Editor

Sarah Thomas

Deputy editor

Kathryn Sear

Assistant editors

Mary Badcock, Michael Brown, Rachel Cooper, Philippa Ross, Emma Shiells, Joanne Thomson

Publishing assistants

Rachel Blakeburn, Jackie Cockrill

Team leader, Informatics

Caroline Moore

Technical editors

Nicola Convine, Bailey Fallon, Celia Gitterman, Alan Holder, Laura Howes, Sandra Jones, David Parker

Administration coordinator

Sonya Spring

Administration assistants

Delailah Cromack, Kirsty Lunnon, Julie Thompson

Publisher

Janet Miles

Chemical Communications (print: ISSN 1359-7345; electronic: ISSN 1364-548X) is published 48 times a year by the Royal Society of Chemistry, Thomas Graham House, Science Park, Milton Road, Cambridge, UK CB4 0WF. All orders, with cheques made payable to the Royal Society of Chemistry, should be sent to RSC Distribution Services, c/o Portland Customer Services, Commerce Way, Colchester, Essex, UK CO2 8HP. Tel +44 (0)1206 226050; E-mail sales@rscdistribution.org

2008 Annual (print + electronic) subscription price: £1951; US\$3882. 2008 Annual (electronic) subscription price: £1756; US\$3494. Customers in Canada will be subject to a surcharge to cover GST. Customers in the EU subscribing to the electronic version only will be charged VAT. If you take an institutional subscription to any RSC journal you are entitled to free, site-wide web access to that journal. You can arrange access via Internet Protocol (IP) address at www.rsc.org/ip. Customers should make payments by cheque in sterling payable on a UK clearing bank or in US dollars payable on a US clearing bank. Periodicals postage paid at Rahway, NJ, USA and at additional mailing offices. Airfreight and mailing in the USA by Mercury Airfreight International Ltd., 365 Blair Road, Avenel, NJ 07001, USA. US Postmaster: send address changes to Chemical Communications, c/o Mercury Airfreight International Ltd., 365 Blair Road, Avenel, NJ 07001. All despatches outside the UK by Consolidated Airfreight. PRINTED IN THE UK

© The Royal Society of Chemistry, 2008. Apart from fair dealing for the purposes of research or private study for non-commercial purposes, or criticism or review, as permitted under the Copyright, Designs and Patents Act 1988 and the Copyright and Related Rights Regulations 2003, this publication may only be reproduced, stored or transmitted, in any form or by any means, with the prior permission in writing of the Publisher or in the case of reprographic reproduction in accordance with the terms of licences issued by the Copyright Licensing Agency in the UK. US copyright law is applicable to users in the USA. The Royal Society of Chemistry takes reasonable care in the preparation of this publication but does not accept liability for the consequences of any errors or omissions. Inclusion of an item in this publication does not imply endorsement by The Royal Society of Chemistry of the content of the original documents to which that item refers.

ChemComm

Chemical Communications

www.rsc.org/chemcomm

EDITORIAL BOARD

Chairman

Peter Kündig, Geneva, Switzerland Peter.Kundig@chiorg.unige.ch

Associate Editors

Michael Doyle, Maryland, USA chemcomm@umd.edu Jonathan L. Sessler, Austin, USA chemcommun@cm.utexas.edu T. Don Tilley, Berkeley, USA

chemcomm@berkeley.edu

Members

Penny Brothers, Auckland, New Zealand p.brothers@auckland.ac.nz Jillian M. Buriak, Edmonton, Canada jburiak@ualberta.ca P. Andrew Evans, Liverpool, UK andrew.evans@liverpool.ac.uk Ben L. Feringa, Groningen. The Netherlands feringa@chem.rug.nl David Haddleton, Warwick, UK D.M.Haddleton@warwick.ac.uk Mir Wais Hosseini, Strasbourg, France hosseini@chimie.u-strasbg.fr Nazario Martín, Madrid, Spain nazmar@quim.ucm.es Keiji Maruoka, Kyoto, Japan maruoka@kuchem.kyoto-u.ac.jp Ryong Ryoo, Taejon, Korea rryoo@kaist.ac.kr

Ferdi Schüth, Mülheim, Germany schueth@mpi-muelheim.mpg.de Nicholas J. Turner, Manchester, UK nicholas.turner@manchester.ac.uk

ADVISORY BOARD

Varinder Aggarwal, Bristol, UK Frank Allen, CCDC, Cambridge, UK Jerry L. Atwood, Columbia, USA Amit Basak, Kharagpur, India Dario Braga, Bologna, Italy Xiao-Ming Chen, Guangzhou, China Derrick Clive, Alberta, Canada Marcetta Darensbourg, College Station, USA Scott E. Denmark, Urbana, USA Kuiling Ding, Shanghai, China Shaojun Dong, Changchun, China Chris Easton, Canberra, Australia Gregory C. Fu, Cambridge, USA Tohru Fukuyama, Tokyo, Japan Alois Fürstner, Mülheim, Germany Lutz Gade, Heidelberg, Germany Philip Gale, Southampton, UK George W. Gokel, St Louis, USA Trevor Hambley, Sydney, Australia Craig Hawker, Santa Barbara, USA Andrew B. Holmes, Melbourne, Australia Amir Hoveyda, Boston, USA Steven M. Howdle, Nottingham, UK Taeghwan Hyeon, Seoul, Korea Biao Jiang, Shanghai, China Karl Anker Jørgensen, Aarhus, Denmark Kimoon Kim, Pohang, Korea

Susumu Kitagawa, Kyoto, Japan Shu Kobayashi, Tokyo, Japan Jérôme Lacour, Geneva, Switzerland Teck-Peng Loh, Singapore Tien-Yau Luh, Taipei, Taiwan Doug MacFarlane, Monash, Australia David MacMillan, Princeton, USA Seth Marder, Atlanta, USA Ilan Marek, Haifa, Israel E. W. 'Bert' Meijer, Eindhoven, The Netherlands Achim Müller, Bielefeld, Germany Catherine Murphy, South Carolina, USA Atsuhiro Osuka, Kyoto, Japan lan Paterson, Cambridge, UK Maurizio Prato, Trieste, Italy C. N. R. Rao, Bangalore, India Christopher A. Reed, Riverside, USA Robin Rogers, Belfast, UK Michael Sailor, San Diego, USA Jonathan W. Steed, Durham, UK Zhong-Qun Tian, Xiamen, China Carsten Tschierske, Halle, Germany Herbert Waldmann, Dortmund, Germany Li-Jun Wan, Beijing, China Henry N. C. Wong, Hong Kong, China Eiji Yashima, Nagoya, Japan Xi Zhang, Beijing, China

Advertisement sales: Tel +44 (0) 1223 432246; Fax +44 (0) 1223 426017; E-mail advertising@rsc.org

⊕ The paper used in this publication meets the requirements of ANSI/NISO Z39.48–1992 (Permanence of Paper).

 Royal Society of Chemistry: Registered Charity No. 207890.

Authors may reproduce/republish portions of their published contribution without seeking permission from the RSC, provided that any such republication is accompanied by an acknowledgement in the form: (Original Citation)–Reproduced by permission of The Royal Society of Chemistry.

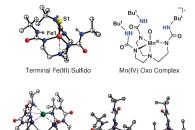
FEATURE ARTICLES

6095

The effects of hydrogen bonds on metal-mediated O₂ activation and related processes

Ryan L. Shook and A. S. Borovik*

Using lessons obtained from the active sites of metalloproteins, the chemical and physical properties for a series of metal complexes with intramolecular hydrogen bonding networks are described.



Binuclear Systems

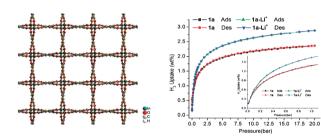
COMMUNICATIONS

6108

Enhancement of H₂ adsorption in Li⁺-exchanged co-ordination framework materials

Sihai Yang, Xiang Lin, Alexander J. Blake, K. Mark Thomas, Peter Hubberstey, Neil R. Champness* and Martin Schröder*

H₂ adsorption in an anionic co-ordination framework (Me₂NH₂)[In(L)] is enhanced by exchange of Me₂NH₂⁺ cations with Li⁺; the increase in H₂ capacity is related to an increase in the accessible pore volume on cation exchange.



6111

Fingerprint and inkjet-trace imaging using disulfur dinitride

Paul F. Kelly,* Roberto S. P. King and Roger J. Mortimer

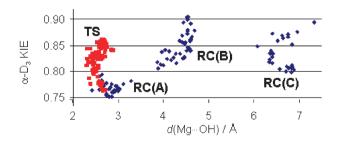
Exposure of fingerprints to S₂N₂ vapour results in the formation of $(SN)_x$ on the prints, thereby imaging the latter. This can be achieved with prints on an unprecedented range of media; in addition, the same technique also enhances and exposes minute traces of inkjet ink.

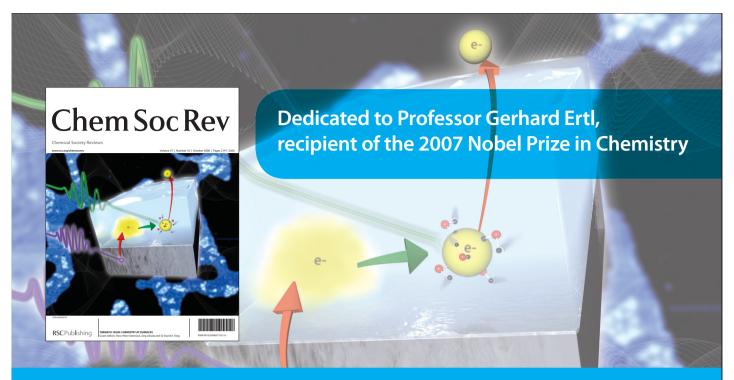


QM/MM simulations for methyl transfer in solution and catalysed by COMT: ensemble-averaging of kinetic isotope effects

Natalia Kanaan, J. Javier Ruiz Pernía and Ian H. Williams*

Sampling of structures from molecular dynamics reveals families of reactant-state conformers and yields KIEs for reactions in enzyme active sites and in solution, averaged over thermal fluctuations of the environment, that allows comparison of computed with experimental values.





Chemistry at Surfaces themed issue

The issue highlights state-of-the-art research from the scientific field pioneered by Professor Gerhard Ertl. Selected and representative examples of modern topics are presented by a number of colleagues who contributed to the emergence of surface science together with Professor Ertl, as well as by younger colleagues who significantly contributed to the present reputation of the field.

Driven by rapid progress in experimental and theoretical methodology, surface science turned into a well-established scientific area, nowadays laying the foundations for a molecular-level understanding of the chemistry behind 21st century key technologies in fields such as heterogeneous catalysis, corrosion, fuel cell research, and the semiconductor industry.

Reviews include:

Molecular surface chemistry by metal single crystals and nanoparticles from vacuum to high pressure

Gabor A. Somorjai and Jeong Y. Park


The nature of the active site in heterogeneous metal catalysis

Jens K. Nørskov, Thomas Bligaard, Britt Hvolbæk, Frank Abild-Pedersen, Ib Chorkendorff and Claus H. Christensen

A surface science approach to ultrafast electron transfer and solvation dynamics at interfaces Julia Stähler, Uwe Bovensiepen, Michael Meyer and Martin Wolf

Oxide ultra-thin films on metals: new materials for the design of supported metal catalysts Hans-Joachim Freund and Gianfranco Pacchioni

Nanoscale surface chemistry over faceted substrates: structure, reactivity and nanotemplates Theodore E. Madey, Wenhua Chen, Hao Wang, Payam Kaghazchi and Timo Jacob



RSCPublishing

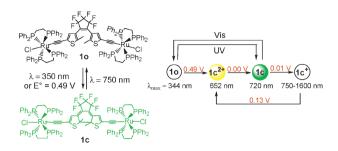
www.rsc.org/chemsocrev/surfaces

6117

A multifunctional organometallic switch with carbon-rich ruthenium and diarylethene units

Yifei Liu, Corinne Lagrost,* Karine Costuas,* Noureddine Tchouar, Hubert Le Bozec and Stéphane Rigaut*

The perturbation of a dithienylethene system by a ruthenium carbon-rich system, and vice versa, was used to reach a unique and sophisticated light- and electro-triggered multifunctional switch featuring multicolor electrochromism, electrocyclization at remarkably low voltage, and photo/electro tuning of electronic communication.

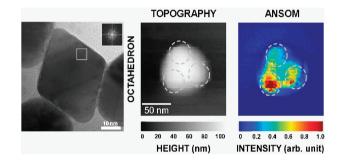


6120

Controlled synthesis and characterization of the enhanced local field of octahedral Au nanocrystals

Jinhwa Heo, Deok-Soo Kim, Zee Hwan Kim,* Young Wook Lee, Dongheun Kim, Minjung Kim, Kihyun Kwon, Hyung Ju Park, Wan Soo Yun* and Sang Woo Han*

Octahedral Au nanocrystals with localized surface plasmon-assisted enhancing optical properties can be prepared in aqueous solution via the forced reduction of Au ions by ascorbic acid through the addition of NaOH.

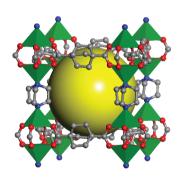


6123

Unique gas and hydrocarbon adsorption in a highly porous metal-organic framework made of extended aliphatic ligands

Kunhao Li, JeongYong Lee, David H. Olson, Thomas J. Emge, Wenhua Bi, Matthew J. Eibling and Jing Li*

High and unique gas and hydrocarbon adsorption in a highly stable guest-free microporous metal-organic framework constructed on rigid extended aliphatic ligands, H₂bodc and ted, is reported in this work.

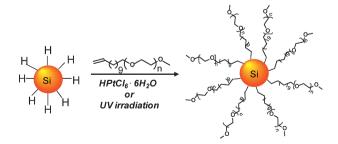


6126

PEGylated silicon nanoparticles: synthesis and characterization

P. K. Sudeep, Zachariah Page and Todd Emrick*

Photostable, amphiphilic PEGylated silicon nanoparticles prepared by hydrosilylation reactions with alkene-terminated PEG show solution fluorescence in water and organic solvents.



New journals from RSC Publishing in 2009!



Metallomics

Integrated biometal science

A journal covering the research fields related to biometals. It is expected to be the core journal for the emerging metallomics community. 6 issues in 2009, monthly from 2010.

Editorial Board chair is Professor Joe Caruso, University of Cincinnati/Agilent Technologies Metallomics Center of the Americas.

Contact the Editor, Niamh O'Connor, metallomics@rsc.org

www.rsc.org/metallomics

Integrative Biology

Ouantitative biosciences from nano to macro

A unique, highly interdisciplinary journal focused on quantitative multi-scale biology using enabling technologies and tools to exploit the convergence of biology with physics, chemistry, engineering, imaging and informatics. Monthly from 2009.

Editorial Board chair is Distinguished Scientist Dr Mina J Bissell, Lawrence Berkeley National Laboratory.

Contact the Editor, Harp Minhas, ibiology@rsc.org

www.rsc.org/ibiology



From launch, the latest issue of *Metallomics* and *Integrative Biology* will be made freely available to all readers *via* the website. Free institutional access to 2009 and 2010 content is available following a simple registration process.

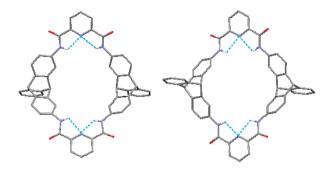
06085

6128

Triptycene-based tetralactam macrocycles: synthesis, structure and complexation with squaraine

Min Xue and Chuan-Feng Chen*

Two novel triptycene-based tetralactam macrocycles as a pair of diastereomers were synthesized, and showed highly efficient complexation with squaraine, which could subsequently protect the squaraine dye from polar solvents.



6131

Preparation and X-ray crystal structure of 2-iodyl-N,N-dialkylaniline oxides: first entry into the heterocyclic system of benziodoxazole

Viktor V. Zhdankin,* Victor N. Nemykin,* Rashad R. Karimov and Zeinul-Gabiden Kazhkenov

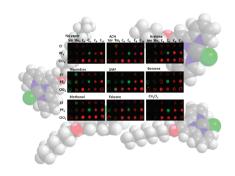
Oxidation of 2-iodo-N,N-dialkylanilines with dimethyldioxirane affords 2-iodyl-N,N-dialkylaniline oxides, structural features of which are in agreement with the new heterocyclic system of benziodoxazole.

6134

Microarray pattern recognition based on PtII terpyridyl chloride complexes: vapochromic and vapoluminescent response

Maria L. Muro, Charles A. Daws and Felix N. Castellano*

Cross-reactive solid-state PtII terpyridyl chloride vapochromic sensor elements incorporated into microarrays generate distinctive colorimetric and luminometric responses upon exposure to a variety of volatile organic compounds.



6137

Synthesis of a new olefin polymerization catalyst supported by an sp³-C donor *via* insertion of a ligand-appended alkene into the Hf-C bond of a neutral pyridylamidohafnium trimethyl complex

Gregory J. Domski, Joseph B. Edson, Ivan Keresztes, Emil B. Lobkovsky and Geoffrey W. Coates*

Unexpected reactivity of a ligand-appended alkene led to the discovery of a new living and isoselective olefin polymerization catalyst.

'I wish the others were as easy to use.'



'ReSourCe is the best online submission system of any publisher.'

'It leads the way for online submission and refereeing.'



ReSourCe



A selection of comments received from just a few of the thousands of satisfied RSC authors and referees who have used ReSourCe to submit and referee manuscripts. The online portal provides a host of services, to help you through every step of the publication process.

authors benefit from a user-friendly electronic submission process, manuscript tracking facilities, online proof collection, free pdf reprints, and can review all aspects of their publishing history

referees can download articles, submit reports, monitor the outcome of reviewed manuscripts, and check and update their personal profile

NEW!! We have added a number of enhancements to ReSourCe, to improve your publishing experience even further. New features include:

- the facility for authors to save manuscript submissions at key stages in the process (handy for those juggling a hectic research schedule)
- checklists and support notes (with useful hints, tips and reminders)
- and a fresh new look (so that you can more easily see what you have done and need to do next)

A class-leading submission and refereeing service, top quality high impact journals, all from a not-for-profit society publisher ... is it any wonder that more and more researchers are supporting RSC Publishing? Go online today and find out more.

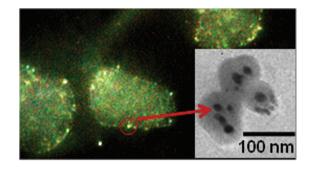
Registered Charity No. 207890

6140

One-pot synthesis of silica-coated magnetic plasmonic tracer nanoparticles

Anand Gole,* Nalini Agarwal, Pratik Nagaria, Michael D. Wyatt and Catherine J. Murphy*

A synthetic route for multi-functional tracer nanoparticles with magnetic, elastic light scattering, Raman scattering and fluorescence properties for multimodal environmental and bio-tracking applications has been developed.




6143

Unprecedented helix-based microporous metal-organic frameworks constructed from a single ligand

Rui-Li Sang and Li Xu*

Unprecedented helix-based MMOFs with a cylindrical channel constructed from a single linker are built from alternately arranged left- and right-handed helical M-biim tubes interconnected by the carboxyl arms of the ligand.

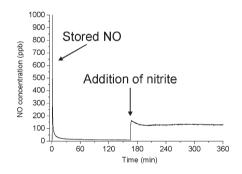


6146

Simultaneous and cooperative gas storage and gas production using bifunctional zeolites

Astrid-Karla Boes, Paul S. Wheatley, Bo Xiao, Ian L. Megson and Russell E. Morris

Zeolites can release stored nitric oxide on contact with water. On addition of nitrite ion solution they also chemically produce the gas, the two mechanisms occurring simultaneously and cooperatively.




6149

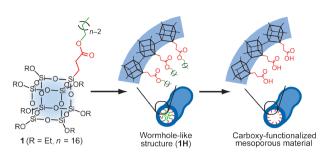
A simple and sensitive colorimetric pH meter based on DNA conformational switch and gold nanoparticle aggregation

Cuie Chen, Guangtao Song, Jinsong Ren* and Xiaogang Qu

A simple, rapid and sensitive pH meter based on the conformational switch of i-motif DNA and non-crosslinking AuNP aggregation has been developed with an average accuracy of ± 0.04 pH unit.



6152




A hybrid mesoporous material with uniform distribution of carboxy groups assembled from a cubic siloxane-based precursor

Ryota Goto, Atsushi Shimojima,* Hideki Kuge and Kazuyuki Kuroda*

A novel hybrid mesoporous material functionalized with carboxy groups was synthesized by a technique that represents a promising approach to designing hybrid structures at both molecular and mesoscopic scales.

6155




Highly efficient and stable palladium nanocatalysts supported on an ionic liquid-modified xerogel

Afsaneh Safavi,* Norouz Maleki, Nasser Iranpoor, Habib Firouzabadi, Ali Reza Banazadeh, Roya Azadi and Fatemeh Sedaghati

Incorporation of a phosphorylated ionic liquid as both a complexing and reducing agent for Pd(II) in a xerogel results in the formation of highly dispersed, uniformly sized Pd nanocatalysts.

6158

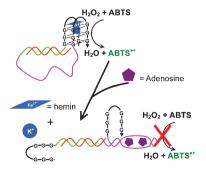


One-handed helical double stranded polybisnorbornenes

Hui-Chun Yang, Sherng-Long Lee, Chun-hsien Chen,* Nai-Ti Lin, Hsiao-Ching Yang, Bih-Yaw Jin and Tien-Yau Luh*

Helical double stranded polymers incorporated with a covalently bound chiral ferrocene linker are synthesised and characterized by CD spectra and STM images and molecular dynamics simulations.

6161



Rational design of an optical adenosine sensor by conjugating a DNA aptamer with split DNAzyme halves

Na Lu, Congying Shao and Zhaoxiang Deng*


An anti-adenosine aptamer has been equipped with two split halves of a hemin-binding DNAzyme to achieve a highly selective and sensitive allosteric sensor for colorimetric adenosine detection.

6164

Trimeric liquid crystals assembled using both hydrogen and halogen bonding

Carsten Präsang, H. Loc Nguyen, Peter N. Horton, Adrian C. Whitwood and Duncan W. Bruce*

New liquid crystals are reported that are formed from non-mesomorphic components assembled using both halogen and hydrogen bonding.

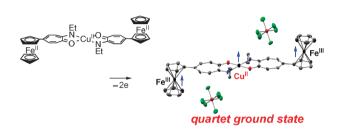


6167

Long-distance ferromagnetic coupling through spin polarization in a linear heterotrinuclear iron(III)-copper(II)-iron(III) complex derived from 5-ferrocenyl-2-aminotropone

Yoshihiro Miyake, Sayaka Watanabe, Satoshi Aono, Tohru Nishinaga,* Akira Miyazaki, Toshiaki Enoki, Hitoshi Miyasaka, Hiroyuki Otani and Masahiko Iyoda*

A complex composed of two ferrocenium-ion moieties and copper ligated by 2-aminotropones showed strong intramolecular ferromagnetic coupling in the solid state owing to spin polarization.

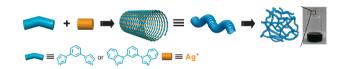


6170

Helical nonracemic tubular coordination polymer gelators from simple achiral molecules

Shiyong Zhang, Shengyong Yang, Jingbo Lan, Shuaijun Yang and Jingsong You*

A novel class of helical nonracemic tubular coordination polymers, which can immobilize a wide range of solvents at very low concentrations, have been synthesized for the first time in the absence of chiral influences and appended groups.

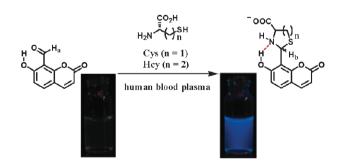


6173

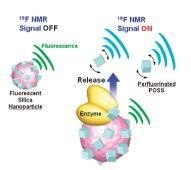
Fluorescence turn-on probe for homocysteine and cysteine in water

Kyung-Sik Lee, Tae-Ki Kim, Jong Ho Lee, Hae-Jo Kim* and Jong-In Hong*

A simple fluorescent probe based on an aldehydefunctionalized coumarin has been developed for selective detection of an aminothiol compound. The probe exhibits highly selective fluorescence turn-on signals for homocysteine and cysteine over other amino acids in water at biological pH.



6176



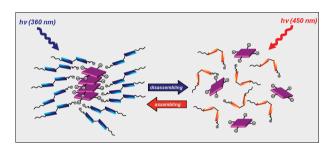
Multi-modal ¹⁹F NMR probe using perfluorinated cubic silsesquioxane-coated silica nanoparticles for monitoring enzymatic activity

Kazuo Tanaka, Narufumi Kitamura, Kensuke Naka and Yoshiki Chujo*

Water-soluble perfluorinated cubic silsesquioxane was synthesised and immobilised onto the silica nanoparticles for suppressing the signals. ¹⁹F NMR signals of the probes were recovered by releasing from nanoparticles.

4

6179




Controlling molecular assembling by photons: reversible light-powered monomer-aggregate interconversion of porphyrins

Fiorella L. Callari and Salvatore Sortino*

We report the first example of reversible monomer–aggregate interconversion of porphyrins in water exclusively controlled by light inputs of different energy absorbed by a photoswitching unit non-covalently linked to the porphyrin center.

6182

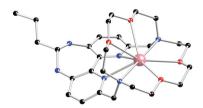


Homogeneous coating of Au and SnO₂ nanocrystals on carbon nanotubes *via* layer-by-layer assembly: a new ternary hybrid for a room-temperature CO gas sensor

Ning Du, Hui Zhang, Xiangyang Ma and Deren Yang* CNT/Au/SnO₂ nanotubes have been synthesized through homogeneous coating of Au and SnO₂ nanocrystals on carbon nanotubes (CNTs) *via* layer-by-layer assembly.

딖

6185



A wavelength and lifetime responsive cryptate-containing fluorescent probe for zinc ions in water

Cara E. Felton, Lindsay P. Harding, Jennifer E. Jones, Benson M. Kariuki, Simon J. A. Pope* and Craig R. Rice*

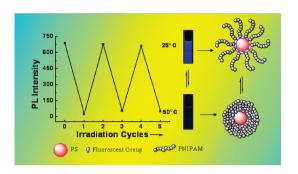
A functionalized bipyridine-based cryptate binds metallic cations in water. Visible light excitation results in metal-dependent luminescence properties allowing detection of zinc in ionic mixtures.

6188

Copolymer logical switches adjusted through core-shell micelles: from temperature response to fluorescence response

Oiang Yan, Jinying Yuan,* Weizhong Yuan, Mi Zhou, Yingwu Yin and Caiyuan Pan*

A type of copolymer logical switch can carry out temperature- and temperature-driven fluorescent transition adjusted through the architectural change of self-assembled micelles.

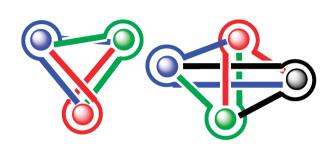


6191

Direct synthesis and structural characterisation of tri- and tetra-nuclear silver metallaknotanes by self-assembly approach

Julien Bourlier, Abdelaziz Jouaiti, Nathalie Kyritsakas-Gruber, Lionel Allouche, Jean-Marc Planeix* and Mir Wais Hosseini*

The combination of ligands bearing quinolinyl and oligoethyleneoxy units acting as primary and secondary sites, respectively, leads spontaneously to the formation of tri- and tetra-nuclear silver knots.

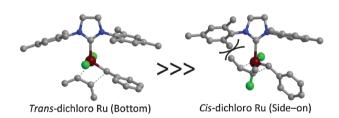


6194

Relevance of cis- and trans-dichloride Ru intermediates in Grubbs-II olefin metathesis catalysis $(H_2IMesCl_2Ru=CHR)$

Diego Benitez, Ekaterina Tkatchouk and William A. Goddard III*

Using density functional theory, we show that the (H₂IMes)(Cl)₂Ru olefin metathesis mechanism is bottom-bound, with the chlorides remaining trans throughout the reaction.



6197

An outstanding palladium system containing a C_2 -symmetrical phosphite ligand for enantioselective allylic substitution processes

Angelica Balanta Castillo, Isabelle Favier, Emmanuelle Teuma, Sergio Castillón, Cyril Godard,* Ali Aghmiz, Carmen Claver* and Montserrat Gómez*

Pd systems bearing C_2 -symmetric chiral diphosphite ligands derived from carbohydrates are very active catalysts in asymmetric allylic substitution reactions, reaching TOFs $> 22\,000~h^{-1}$ in allylic alkylation and $400~h^{-1}$ in allylic amination.

6200

Cross-coupling of aryl/heteroaryl bromides with ammonia using a copper-carbene catalyst

Rukundo Ntaganda, Bhartesh Dhudshia, Charles L. B. Macdonald and Avinash N. Thadani*

A variety of aryl and heteroaryl bromides were cross-coupled with ammonia in good to high yields in the presence of a copper-NHC catalyst.

6203

Diastereoisomeric bisphosphite ligands in the hydroformylation of octenes: rhodium catalysis and HP-NMR investigations

Detlef Selent,* Wolfgang Baumann, Klaus-Diether Wiese and Armin Börner*

Although a comparison of diastereoisomeric rhodium catalysts has revealed similar regioselectivities for 1-octene hydroformylation and a preferred bisequatorial coordination of the bisphosphite ligand, differences in the hydride complex formation pathway and individual performances with internal olefins used as substrates were observed.

6206

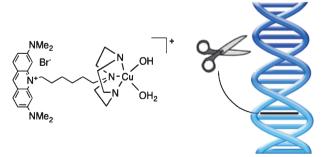
$$\begin{array}{c} \text{Ar} & \begin{array}{c} \text{H}_2 \text{ (100 atm)} \\ \text{Ni(OAc)}_2 \cdot \text{H}_2 \text{O (5 mol\%)} \\ \text{(R, S)-$3g (5 mol\%)} \\ \text{NaOAc (1 equiv)} \\ \end{array} \\ & \begin{array}{c} \text{OMe} \\ \text{NH}_2 \cdot \text{HCI} \\ \end{array} \\ & \begin{array}{c} \text{TFE/AcOH (1/4)} \\ \text{MS 3A, rt} \\ \end{array} \\ & \begin{array}{c} \text{OH} & \text{O} \\ \text{N} \\ \text{N} \\ \text{N} \\ \text{S} \\ \text{2} \end{array} \\ & \begin{array}{c} \text{OMe} \\ \text{N} \\ \text{N} \\ \text{2} \end{array} \\ & \begin{array}{c} \text{N} \\ \text{N} \\ \text{2} \\ \text{3} \end{array} \\ \end{array} \\ \begin{array}{c} \text{OH} \\ \text{O} \\ \text{N} \\ \text{N} \\ \text{N} \\ \text{2} \end{array} \\ \begin{array}{c} \text{OMe} \\ \text{N} \\ \text{N} \\ \text{2} \end{array} \\ \begin{array}{c} \text{N} \\ \text{N} \\ \text{2} \end{array} \\ \begin{array}{c} \text{N} \\ \text{N} \\ \text{3} \\ \text{2} \end{array} \\ \begin{array}{c} \text{N} \\ \text{N} \\ \text{3} \\ \text{2} \end{array} \\ \begin{array}{c} \text{N} \\ \text{N} \\ \text{3} \\ \text{3} \\ \text{2} \end{array} \\ \begin{array}{c} \text{N} \\ \text{N} \\ \text{3} \\ \text{3} \\ \text{3} \end{array} \\ \begin{array}{c} \text{N} \\ \text{N} \\ \text{3} \\ \text{3} \end{array} \\ \begin{array}{c} \text{N} \\ \text{N} \\ \text{N} \\ \text{3} \\ \text{N} \end{array} \\ \begin{array}{c} \text{N} \\ \text{N}$$

Catalytic asymmetric hydrogenation of α -amino- β -keto ester hydrochlorides using homogeneous chiral nickel-bisphosphine complexes through DKR

Yasumasa Hamada,* Yu Koseki, Takefumi Fujii, Tsukuru Maeda, Takuya Hibino and Kazuishi Makino

First asymmetric hydrogenation using homogeneous chiral nickel complexes through dynamic kinetic resolution has been developed for the conversion of α -amino- β -keto ester hydrochlorides to β -hydroxy- α -amino acid esters.

6209



Synthesis and DNA cleavage activity of a bifunctional intercalator-linked copper($\scriptstyle\rm II$) macrocycle

Ta-Sheng Andrew Tseng and Judith N. Burstyn*

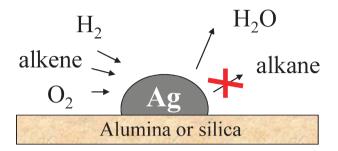
An intercalator-linked macrocycle 3,6-bis(dimethylamino)-10-(6-[1,4,7-triazacyclononane]hexyl) acridinium bromide was synthesized, and the DNA cleavage activity of its copper(π) complex compared to that of other metal complexes and to intercalator-free (Cu[9]aneN₃)²⁺.

6212

Selective catalytic reduction of O₂ with excess H₂ in the presence of C₂H₄ or C₃H₆

Burapat Inceesungvorn, Frederic C. Meunier,* Chris Hardacre, Robbie Burch and Ken Griffin

The selective reduction of O₂ with excess H₂ in the presence of alkenes was achieved successfully for the first time.





6215

The iridium-catalyzed decarbonylation of aldehydes under mild conditions

Tomohiro Iwai, Tetsuaki Fujihara and Yasushi Tsuji*

The iridium-catalyzed decarbonylation of aldehydes using commercially available [IrCl(cod)]₂ and an easily accessible monodentate phosphine such as PPh₃ or $P(n-Bu)_3$ has been developed. The reaction proceeds smoothly at considerably lower temperatures (at 66 °C-101 °C) than previous systems (typically > 160 °C).

R = aryl, alkyl, alkenyl
$$\frac{\text{cat. [IrCl(cod)]}_2 - \text{PR'}_3}{\text{at } 66 \, ^{\circ}\text{C} - 101 \, ^{\circ}\text{C}}$$
 R= aryl, alkyl, alkenyl 18 examples, 63 to >99% yields



6218

Synthesis of bifunctional Au-Sn organic-inorganic catalysts for acid-free hydroamination reactions

Avelino Corma,* Camino González-Arellano, Marta Iglesias,* M. Teresa Navarro and Félix Sánchez*

Gold(III) complexes heterogenized on the surface of a Sn-containing MCM-41 are efficient recyclable catalysts for hydroamination reactions, without requiring any acid promoters.

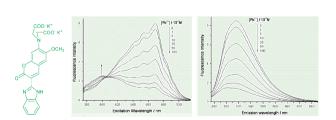


6221

Coumarin-based ratiometric fluorescent indicators with high specificity for lead ions

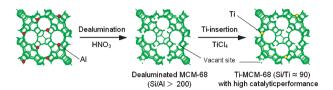
Emmanuel Roussakis, Spiros A. Pergantis and Haralambos E. Katerinopoulos*

The synthesis and the spectral profile studies of a series of potential intracellular fluorescent ion probes with well defined spectral changes in aqueous Pb²⁺ solutions is described in this report. The compounds exhibit a high selectivity for Pb²⁺ in the presence of other competitive ions.



Q.

6224



Synthesis and catalytic performance of Ti-MCM-68 for effective oxidation reactions

Yoshihiro Kubota,* Yoshihito Koyama, Taku Yamada, Satoshi Inagaki and Takashi Tatsumi

Microporous titanosilicate Ti-MCM-68 (Ti-MSE) was successfully synthesized by post-synthetic isomorphous substitution. Ti-MSE-type material proved to be a high-performance catalyst for the epoxidation of olefins and the oxidation of phenol using H₂O₂ as an oxidant.

6227

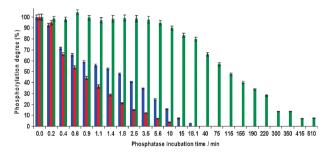
anti-1

Synthesis and properties of the *anti* and *syn* isomers of dibenzothieno [b,d] pyrrole

Ting Qi, Yunlong Guo, Yunqi Liu,* Hongxia Xi, Hengjun Zhang, Xike Gao, Ying Liu, Kun Lu, Chunyan Du, Giu Yu and Daoben Zhu

The anti isomer exhibits better organic field-effect transistor properties compared with the syn isomer and its N-hexyl substitution.

6230



Element mass spectrometry as a tool for high-resolution temporal dynamics investigations of peptide phosphorylation

Ana Pereira Navaza, Jorge Ruiz Encinar and Alfredo Sanz-Medel*

Capillary HPLC coupled to element mass spectrometry has been successfully applied for the first time to high-resolution temporal dynamics studies of peptide phosphorylation.

6233



A novel ylide-stabilized carbene; formation and electron donating ability of an amino(sulfur-ylide)carbene

Junji Kobayashi, Shin-ya Nakafuji, Atsushi Yatabe and Takayuki Kawashima*

An amino(sulfur-ylide)carbene (ASYC), which is stabilized by electron-donation from the carbanion of a sulfur ylide, was synthesized. IR carbonyl stretching frequencies of the Rh complex of ASYC showed the strong electron-donating ability of ASYC.

6236

Efficient and divergent synthesis of cyclophosphamide analogues from 2-arylamino-3-acetyl-5,6-dihydro-4*H*-pyrans

Dexuan Xiang, Peng Huang, Kewei Wang, Guangyuan Zhou, Yongjiu Liang and Dewen Dong*

A facile and efficient one-pot synthesis of substituted cyclophosphamidic chlorides and their analogues has been developed from readily available enaminones, 2-arylamino-3-acetyl-5,6-dihydro-4*H*-pyrans.

6239

Activation of molecular oxygen by S-radicals: experimental and computational studies on a novel oxidation of alkynes to α -diketones

Kristine J. Tan and Uta Wille*

Mechanistic studies provide strong indication that intermediately formed thiylperoxyl radicals, PhSOO*, are directly involved in a newly discovered oxidation of bis-aromatic alkynes to α -diketones using thiyl radicals in the presence of molecular oxygen.

PhS•
$$\begin{array}{c}
 & \downarrow O_2 \\
 & \downarrow O_2
\end{array}$$
Ph PhSOO•
Ph

6242

Primary amino acid lithium salt as a catalyst for asymmetric Michael addition of isobutyraldehyde with β -nitroalkenes

Atsushi Sato, Masanori Yoshida* and Shoji Hara

Phenylalanine lithium salt was found to be an effective catalyst for asymmetric Michael addition of isobutyraldehyde with beta-nitroalkenes to give quaternary carbon-containing nitroalkanes.

$$R^1$$
 = Aryl and alkyl R^2 COOLi R^2 NO_2 R^1 NO_2 R^2 NO_2 R^3 NO_2 R^4 NO_2 R^4 NO_2 NO_2

AUTHOR INDEX

Agarwal, Nalini, 6140 Aghmiz, Ali, 6197 Allouche, Lionel, 6191 Aono, Satoshi, 6167 Azadi, Roya, 6155 Balanta Castillo, Angelica, 6197 Banazadeh, Ali Reza, 6155 Baumann, Wolfgang, 6203 Benitez, Diego, 6194 Bi, Wenhua, 6123 Blake, Alexander J., 6108 Boes, Astrid-Karla, 6146 Börner, Armin, 6203 Borovik, A. S., 6095 Bourlier, Julien, 6191 Bruce, Duncan W., 6164 Burch, Robbie, 6212 Burstyn, Judith N., 6209 Callari, Fiorella L., 6179 Castellano, Felix N., 6134 Castillón, Sergio, 6197 Champness, Neil R., 6108 Chen, Chuan-Feng, 6128 Chen, Chun-hsien, 6158 Chen, Cuie, 6149 Chujo, Yoshiki, 6176 Claver, Carmen, 6197 Coates, Geoffrey W., 6137 Corma, Avelino, 6218 Costuas, Karine, 6117 Daws, Charles A., 6134 Deng, Zhaoxiang, 6161 Dhudshia, Bhartesh, 6200 Domski, Gregory J., 6137 Dong, Dewen, 6236 Du, Chunyan, 6227 Du, Ning, 6182 Edson, Joseph B., 6137 Eibling, Matthew J., 6123 Emge, Thomas J., 6123 Emrick, Todd, 6126 Enoki, Toshiaki, 6167 Favier, Isabelle, 6197 Felton, Cara E., 6185 Firouzabadi, Habib, 6155 Fujihara, Tetsuaki, 6215 Fujii, Takefumi, 6206 Gao, Xike, 6227 Godard, Cyril, 6197 Goddard III, William A., 6194 Gole, Anand, 6140 Gómez, Montserrat, 6197 González-Arellano, Camino, 6218 Goto, Ryota, 6152 Griffin, Ken, 6212 Guo, Yunlong, 6227

Hamada, Yasumasa, 6206 Han, Sang Woo, 6120 Hara, Shoji, 6242 Hardacre, Chris, 6212 Harding, Lindsay P., 6185 Heo, Jinhwa, 6120 Hibino, Takuya, 6206 Hong, Jong-In, 6173 Horton, Peter N., 6164 Hosseini, Mir Wais, 6191 Huang, Peng, 6236 Hubberstey, Peter, 6108 Iglesias, Marta, 6218 Inagaki, Satoshi, 6224 Inceesungvorn, Burapat, 6212 Iranpoor, Nasser, 6155 Iwai, Tomohiro, 6215 Iyoda, Masahiko, 6167 Jin, Bih-Yaw, 6158 Jones, Jennifer E., 6185 Jouaiti, Abdelaziz, 6191 Kanaan, Natalia, 6114 Karimov, Rashad R., 6131 Kariuki, Benson M., 6185 Katerinopoulos, Haralambos E., 6221 Kawashima, Takayuki, 6233 Kazhkenov, Zeinul-Gabiden, 6131 Kelly, Paul F., 6111 Keresztes, Ivan, 6137 Kim, Deok-Soo, 6120 Kim, Dongheun, 6120 Kim, Hae-Jo, 6173 Kim, Minjung, 6120 Kim, Tae-Ki, 6173 Kim, Zee Hwan, 6120 King, Roberto S. P., 6111 Kitamura, Narufumi, 6176 Kobayashi, Junji, 6233 Komatsu, Koichi, 6083 Koseki, Yu. 6206 Koyama, Yoshihito, 6224 Kubota, Yoshihiro, 6224 Kuge, Hideki, 6152 Kuroda, Kazuyuki, 6152 Kwon, Kihyun, 6120 Kyritsakas-Gruber, Nathalie, 6191 Lagrost, Corinne, 6117 Lan, Jingbo, 6170 Le Bozec, Hubert, 6117 Lee, JeongYong, 6123 Lee, Jong Ho, 6173 Lee, Kyung-Sik, 6173 Lee, Sherng-Long, 6158

Lee, Young Wook, 6120

Li, Jing, 6123 Li, Kunhao, 6123 Liang, Yongjiu, 6236 Lin, Nai-Ti, 6158 Lin, Xiang, 6108 Liu, Yifei, 6117 Liu, Ying, 6227 Liu, Yunqi, 6227 Lobkovsky, Emil B., 6137 Lu, Kun, 6227 Lu, Na, 6161 Luh, Tien-Yau, 6158 Ma, Xiangyang, 6182 Macdonald, Charles L. B., 6200 Maeda, Tsukuru, 6206 Makino, Kazuishi, 6206 Maleki, Norouz, 6155 Megson, Ian L., 6146 Meunier, Frederic C., 6212 Miyake, Yoshihiro, 6167 Miyasaka, Hitoshi, 6167 Miyazaki, Akira, 6167 Morris, Russell E., 6146 Mortimer, Roger J., 6111 Murata, Michihisa, 6083 Murata, Yasujiro, 6083 Muro, Maria L., 6134 Murphy, Catherine J., 6140 Nagaria, Pratik, 6140 Naka, Kensuke, 6176 Nakafuji, Shin-ya, 6233 Navarro, M. Teresa, 6218 Nemykin, Victor N., 6131 Nguyen, H. Loc, 6164 Nishinaga, Tohru, 6167 Ntaganda, Rukundo, 6200 Olson, David H., 6123 Otani, Hiroyuki, 6167 Page, Zachariah, 6126 Pan, Caiyuan, 6188 Park, Hyung Ju, 6120 Pereira Navaza, Ana, 6230 Pergantis, Spiros A., 6221 Planeix, Jean-Marc, 6191 Pope, Simon J. A., 6185 Präsang, Carsten, 6164 Qi, Ting, 6227 Qu, Xiaogang, 6149 Ren, Jinsong, 6149 Rice, Craig R., 6185 Rigaut, Stéphane, 6117 Roussakis, Emmanuel, 6221 Ruiz Encinar, Jorge, 6230 Ruiz Pernía, J. Javier, 6114 Safavi, Afsaneh, 6155 Sánchez, Félix, 6218 Sang, Rui-Li, 6143

Sanz-Medel, Alfredo, 6230 Sato, Atsushi, 6242 Schröder, Martin, 6108 Sedaghati, Fatemeh. 6155 Selent, Detlef, 6203 Shao, Congying, 6161 Shimojima, Atsushi, 6152 Shook, Ryan L., 6095 Song, Guangtao, 6149 Sortino, Salvatore, 6179 Sudeep, P. K., 6126 Tan, Kristine J., 6239 Tanaka, Kazuo, 6176 Tatsumi, Takashi, 6224 Tchouar, Noureddine, 6117 Teuma, Emmanuelle, 6197 Thadani, Avinash N., 6200 Thomas, K. Mark, 6108 Tkatchouk, Ekaterina, 6194 Tseng, Ta-Sheng Andrew, 6209 Tsuji, Yasushi, 6215 Wang, Kewei, 6236 Watanabe, Sayaka, 6167 Wheatley, Paul S., 6146 Whitwood, Adrian C., 6164 Wiese, Klaus-Diether, 6203 Wille, Uta, 6239 Williams, Ian H., 6114 Wyatt, Michael D., 6140 Xi, Hongxia, 6227 Xiang, Dexuan, 6236 Xiao, Bo, 6146 Xu, Li, 6143 Xue, Min, 6128 Yamada, Taku, 6224 Yan, Qiang, 6188 Yang, Deren, 6182 Yang, Hsiao-Ching, 6158 Yang, Hui-Chun, 6158 Yang, Shengyong, 6170 Yang, Shuaijun, 6170 Yang, Sihai, 6108 Yatabe, Atsushi, 6233 Yin, Yingwu, 6188 Yoshida, Masanori, 6242 You, Jingsong, 6170 Yu, Giu, 6227 Yuan, Jinying, 6188 Yuan, Weizhong, 6188 Yun, Wan Soo, 6120 Zhang, Hengjun, 6227 Zhang, Hui, 6182 Zhang, Shiyong, 6170 Zhdankin, Viktor V., 6131 Zhou, Guangyuan, 6236 Zhou, Mi, 6188 Zhu, Daoben, 6227

FREE E-MAIL ALERTS AND RSS FEEDS

Contents lists in advance of publication are available on the web via www.rsc.org/chemcomm – or take advantage of our free e-mail alerting service (www.rsc.org/ej alert) to receive notification each time a new list becomes available.

Try our RSS feeds for up-to-the-minute news of the latest research. By setting up RSS feeds, preferably using feed reader software, you can be alerted to the latest Advance Articles published on the RSC web site. Visit www.rsc.org/publishing/ technology/rss.asp for details.


ADVANCE ARTICLES AND ELECTRONIC JOURNAL

Free site-wide access to Advance Articles and the electronic form of this journal is provided with a full-rate institutional subscription. See www.rsc.org/ejs for more information.

* Indicates the author for correspondence: see article for details.

Electronic supplementary information (ESI) is available *via* the online article (see http://www.rsc.org/esi for general information about ESI).

Life Saving Drugs The Elusive Magic Bullet By John Mann



RSC Paperbacks

An introduction to the discovery and development of antibacterial, anti-viral and anti-cancer drugs.

- describes the colourful characters behind the inventions
- highlights the huge improvements in quality of life and life-expectancy that these drugs have produced
- describes new drugs that have emerged as a result of knowledge of the human genome
- demonstrates ways in which the newer drugs are being designed to tackle disease at the genetic level
- well illustrated with chemical structures for all of the key drugs

Accessible to anyone interested in the history of drug development during the past 100 years.

Softcover | 2004 | 248 pages | ISBN-13: 978 0 85404 634 8 | £27.00 | Member price £17.50


RSCPublishing

www.rsc.org/books

Chemistry at Oxford:

A History from 1600 to 2005

A fascinating and unique history of the Oxford Chemistry School!



- Discover how individuals have shaped the school and made great achievements in teaching and research
- Read about the seminal works of Robert Boyle, Hinshelwood, Robinson and Hodgkin
- Discover how separate branches of chemistry (organic, physical, inorganic and biological) have evolved in Oxford
- Get to grips with the unusual character of Oxford University and learn more about its unique history.

This fantastic new book will appeal to all those interested in the history and present day style of science, especially chemistry, education and research at Oxford as contrasted with that to be found elsewhere.

Hardback | 300 pages | ISBN 9780854041398 | 2008 | £54.95

Chemical Technology

Isotopes reveal clues about the birth of the Solar System

Results that are out of this world

Danish scientists have developed a precise method to test for chromium isotopes in rocks and meteorites. The method will help to reveal more details about the evolution of the Solar System, they claim.

Supernovae explosions in the Solar System generate chromium-50, chromium-52 and chromium-53 isotopes. The amounts of these isotopes vary and are recorded in materials formed as a result of these explosions, such as meteorites, asteroids and planets.

Using thermal ionisation mass spectrometry, Anne Trinquier and colleagues from the Geological Museum at the University of Copenhagen purified and measured chromium isotopes in meteorites at concentrations as low as 10 parts per million, a level of accuracy that has never before been achieved. Their method is simple and quick, which minimises cost and contamination. Also, it uses only a small amount of meteorite, a bonus when the starting material is so hard to replace.

The results enable Trinquier to distinguish between planetary



Explosive results: isotopes released from supernovae can be measured in meteorites

bodies that were formed from different mixes of components and hence different explosions, something of great interest to scientists studying cosmochemistry.

'Precise chromium isotope ratio measurements are of great importance in any research related to the formation and early evolution of our Solar System,' comments Thorsten Kleine, an expert in Solar System chronology from the Institute of Isotope Geochemistry and Mineral Resources, ETH Zürich, Switzerland.

Trinquier says the next step is to improve the reproducibility of the results, with the hope that the measurements 'might reveal additional differences between planetesimals [small solar system bodies] and planets and help constrain further our understanding of planetary formation processes and timing'. Rebecca Brodie

Reference

A Trinquier, J -L Birck and C L Allègre, J. Anal. At. Spectrom., 2008, DOI:10.1039/b809755k

In this issue

Back to the grindstone

Solid-solid reactions provide a greener route to metal complexes

Sweet solution for on-card reagent storage

Sugar-dried labelling agents detect malaria on a card

Interview: Taking the lab to the field

Gillian Greenway talks to Freya Mearns about taking analytical chemistry out of the lab and into the real world

Instant insight: Photochemistry goes micro

Michael Oelgemöller and Emma Coyle discuss how microreactors may change synthetic organic photochemistry









The latest applications and technological aspects of research across the chemical sciences

NASA

Application highlights

Solid-solid reactions generate new types of metal-organic frameworks

Back to the grind-stone

UK scientists have studied a greener way to make microporous materials that could lead to new types of metal-organic frameworks.

Stuart James and Anne Pichon, at Queen's University Belfast, investigated a wide range of solvent-free mechanochemical reactions. Mechanochemistry is the initiation of chemical reactions by grinding two or more solids together using, for example, a mechanical ball-mill. Since mechanochemistry avoids the use of solvents, it could be a greener alternative to solution reactions.

James and Pichon surveyed 60 metal complexation reactions between 12 different metal salts and five bridging ligands using a ballmill to grind the solid components together. They found that many of



the mixtures were highly reactive and gave crystalline products within a few minutes. The study revealed some interesting trends, including an inverse correlation between ligand melting point and reactivity, which could prompt further investigation. They also

Grinding solids in a ball-mill can generate crystalline products within minutes

Reference

A Pichon and S L James, CrystEngComm, 2008, DOI: 10.1039/b810857a

obtained new types of structures than those formed using solvents.

'Mechanochemistry is actually a very old method,' explains James. 'However, most chemists are not tempted to try it because it is counter-intuitive that two solids can react with each other. It's comparatively recent that the impetus for avoiding solvents has become strong enough to start making chemists think again.'

Graham Bowmaker, an expert in mechanochemical synthesis from the University of Auckland, New Zealand, says that James' study 'provides clues about the possible mechanisms of mechanochemical reactions, which in turn will greatly enhance further exploitation of the method'.

NEW EDITION

Ruth Doherty

Fundamental Toxicology

2nd Edition

By J H Duffus and H G J Worth

This popular textbook has been thoroughly revised and updated and includes new information on:

- toxicogenomics
- reproductive toxicology
- behavioural toxicology
- ecotoxicology

Ideal for students and includes special features for lecturers and teachers.

Fundamental TOXICOLOGY

Hardback | 2006 | xxvi + 490 pages | ISBN-13: 978 0 85404 614 0 | £39.95 | RSC Member Price £25.75

RSCPublishing

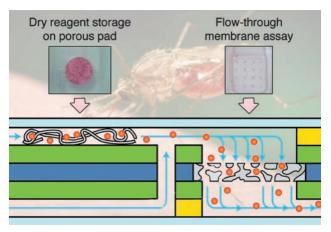
www.rsc.org/books

Sugar-dried labelling agents detect malaria on a card

Sweet solution for on-card reagent storage

US scientists have developed a method for storing dry reagents on low-cost disposable cards. They claim the cards could be used for point-of-care diagnostics in the developing world, where high temperatures and a lack of refrigeration make it difficult to preserve reagent functions.

Paul Yager and colleagues from the University of Washington, Seattle, and Boston College, Chestnut Hill, demonstrated that their storage system works in an automated on-card microfluidic test for malaria. The card's main components are a porous membrane patterned with malaria antibodies and a fibrous pad containing goldantibody conjugates in sugar. The sugar stabilises the dry conjugates and preserves their function as labelling agents. When Yager pumped samples containing malaria antigens through the card, the conjugates bound to the antigens, causing red spots to form on the



card. They used a scanner to capture images of the cards and calculate the changes in spot intensity.

'The proposed on-card dry reagent storage method is a good solution for reagent storage issues,' says Christopher Ko, an expert in microfluidics and molecular diagnostics at the Samsung Advanced Institute of Technology,

Malaria antigens cause red spots to form on the

Reference

D Y Stevens et al. Lab Chin. 2008. DOI: 10.1039/b811158h Suwon, South Korea, 'Of course, in order to be useful in the developing world, much more, in addition to dry reagent, is needed, such as eliminating the costly microfluidic pumps and scanners used in this study,' he adds.

Yager's team are working to develop a diagnostic system called the DxBox, which consists of a portable reader and disposable test cards. They aim to incorporate both immunoassays and nucleic acid assays on to the cards to allow them to test blood samples for multiple diseases at once.

'Our target markets will be underresourced communities in areas such as rural India, Brazil and sub-Saharan Africa,' says Dean Stevens, a scientist in Yager's team. 'Our goal is to make the portable reader and each card fit within a reasonable diagnostic budget - a dollar per card would be an ideal, if challenging, goal.'

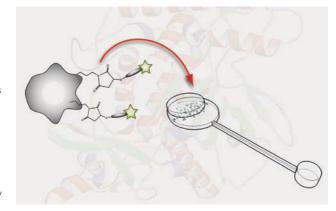
Freya Mearns

Bead-based sensor detects deadly poison

Microfluidics joins fight against bioweapon

US scientists have developed a new sensor capable of detecting trace levels of a lethal neurotoxin. The sensor is quicker and more sensitive than the mouse bioassay currently used for detecting the toxin and, unlike the bioassay, does not require animal sacrifice.

David Beebe and colleagues at the University of Wisconsin-Madison designed a portable microfluidic device that can detect botulinum toxin A (BoNT/A). Although known for its use in Botox cosmetic treatments, BoNT/ A is one of the most poisonous naturally occurring substances - eating around 70 micrograms can kill the average person. It causes the muscle paralysis illness botulism, which poses a serious bioterrorism threat. Many people can be affected by a single contaminated food source so a quick and effective detection



method is required.

Beebe's sensor contains toxinspecific beads, which react with a BoNT/A solution to release fluorescently labelled fragments. The solution then flows down a microfluidic channel to a detection port, where evaporation of the solution concentrates

The beads react with the toxin and release fluorescent fragments the fluorescent fragments and amplifies the signal.

Hugh Fan, an expert in microfluidics from the University of Florida, Gainesville, US, appreciates the clever design of the sensor. 'It exploits unique features of enzymatic cleavage on the bead surface and an evaporationinduced flow in a microchannel,' he says. 'The technique can also be extended to other biological assays,' Fan adds, and Megan Frisk from the Beebe group agrees. 'I'm hoping that we can simplify our current microfluidic systems to meet the needs of developing countries, particularly in the area of rapid and reliable tests for tuberculosis and HIV,' she says. Roxane Owen

M L Frisk et al, Lab. Chip, 2008, DOI: 10.1039/

Volatile functional groups assist thin film synthesis

New spin on electronics production

Chemists have taken a significant step closer to the goal of cheap, flexible and printable organic electronic displays, an idea they claim could revolutionise the electronics industry.

A Japanese team, led by Tetsuo Okujima and Noboru Ono at Ehime University, Matsuvama, synthesised thin films of phthalocyanine (Pc) and the related compound, naphthalocyanine (Nc), without using costly ultra-high vacuum techniques.

Pc and Nc are insoluble so Ono and Okujima added functional groups to the molecules to improve solubility. They then dissolved the molecules in an organic solvent and spun the solution rapidly on a glass plate, evaporating the solvent and forming a thin film of the molecules -NH N= Pc-based FET

on the glass. When they heated the films, a retro Diels-Alder reaction released the volatile solubilityimparting groups. The final films were totally insoluble and acted as semiconductors.

The group then made an organic field-effect transistor (OFET)

Heating the spin-coated film converts it to an insoluble semiconductor


Reference


A Hirao et al, Chem. Commun., 2008 DOI: 10.1039/b811674a

using the films. OFETs are essential components of flexible organic electronic displays, which are starting to appear on the market but are hampered by high-cost production.

Okujima says that his work could result in organic electronic devices becoming cheaper and easier to make. 'This is the first example of solution-processed parent Pcor Nc-based OFETs which are fabricated easily, at low cost and over a large area,' he explains.

'This work represents a step forward to realising organic semiconductor-based, low-cost, printable and flexible electronics,' says Jerzy Kanicki, an expert in organic electronics at the University of Michigan, Ann Arbor, US. James Hodge





35% discount off books for RSC members





One of the many benefits of RSC membership is a 35% book discount off most RSC titles. The RSC offers a wide range of titles aimed at all levels, including;

- Popular science
 Text books
- Educational books
 High level monographs

For this and other benefits visit

RSCPublishing

www.rsc.org/members

Interview

Taking the lab to the field

Gillian Greenway talks to Freya Mearns about taking analytical chemistry out of the lab and into the real world



Gillian Greenway

Professor Gillian Greenway is **Head of Environmental M**onitoring at the Hull **Environment Research Institute** and the new president of the **Analytical Division of the Royal Society of Chemistry.** Her research interests include chemical miniaturisation and environmental analysis.

Who inspired you to become a scientist?

I was really inspired by family. My father and uncles were engineers and my aunt was a pharmacist. I lived near the sea and when we went to the beach to play, my uncle, who was a civil engineer, had us using scientific principles to design dams.

What projects are you working on?

My main project is trying to take measurements out of the laboratory and into the environment or to crime scenes. I'm working with engineers and physicists to try to make truly portable systems. Although there have been a lot of lab-on-a-chip proof-of-concepts in the lab, there are still very few instruments that actually work out in the field in a reliable way – trying to convert the lab-based systems into something that works is challenging. The sort of concepts that I'm working on are: trying to make the systems robust, immobilising reagents, including redundancy, using engineering approaches to fault testing, using feedback to find out when things aren't working and determining how to overcome problems. It is also important not just to repeat the way the chemistry is carried out in the lab but to find different ways that will work better in the environment.

You work across a broad range of subjects. How do you strike a balance between specialising in one area and knowing enough about the other areas?

I think you do have to specialise in one area, so the key thing is learning to communicate with people from other disciplines. That can be surprisingly difficult. It takes patience because each discipline seems to have its own language; often the same word has different meanings. So it's important to overcome these barriers and be able to tell biologists and engineers, for example, what you need and to understand what they are telling you.

What's the trickiest problem you've had to overcome in your research and how did you get around it?

I've got dyspraxia, which is a coordination-specific

learning problem. That means that, practically, I can be a bit of a disaster in the lab. The fact that I became a chemist must show my determination. I need lots of practise with practical skills. Fortunately, I chose a degree with industrial placements and the day-to-day experience in the laboratories gave me the confidence I needed. After that, the number of breakages, spills and floods decreased.

What's the role of the Analytical Division?

The role of the Analytical Division is to promote analytical chemistry and science. It's about promoting research in the area and communicating with the public so that people understand the importance of good chemical measurements in their everyday lives. It's also about working with industry, encouraging collaboration between industry and academia, and going into schools and encouraging children to be interested in science. The Analytical Division's there to support the members too, to organise meetings and to help people network. It's been very useful in my career to network through the Royal Society of Chemistry.

What would you like to achieve as president?

Obviously, what's really important is to keep promoting analytical science and to get people to understand its importance. Within the Analytical Division, I'd like to get people more involved by getting them enthused and willing to participate and to promote their ideas. We're very lucky in the Analytical Division because we have the Analytical Chemistry Trust Fund (ACTF) – if you have good ideas, you can go to the ACTF to get funds to promote them. We have a lot of initiatives at the moment including the development of a new studentship scheme and the encouragement of science in developing countries.

Finally, if you weren't a scientist, what would you be?

I think I would be a teacher. It is a really good feeling when you are able to inspire people although it is hard work.

Integrative Biology

Quantitative biosciences from nano to macro



Integrative Biology provides a unique venue for elucidating biological processes, mechanisms and phenomena through quantitative enabling technologies at the convergence of biology with physics, chemistry, engineering, imaging and informatics.

With 12 issues published annually, *Integrative Biology* will contain a mix of research articles including Full papers, Reviews (Tutorial & Critical), and Perspectives. It will be supported by an international Editorial Board, chaired by Distinguished Scientist Dr Mina J Bissell of Lawrence Berkeley National Laboratory.

The current issue of *Integrative Biology* will be freely available to all readers via the website. Free institutional online access to all 2009 and 2010 content of the journal will be available following registration at www.rsc.org/ibiology_registration

Contact the Editor, Harp Minhas, at **ibiology@rsc.org** or visit the website for more details.

RSCPublishing

www.rsc.org/ibiology

Instant insight

Photochemistry goes micro


Michael Oelgemöller and Emma Coyle of Dublin City University, Ireland, discuss how microreactors may change synthetic organic photochemistry

At the International Congress of Applied Chemistry in New York in 1912, Giacomo Ciamician, the father of organic photochemistry, presented his spectacular vision of 'The Photochemistry of the Future': 'On the arid lands there will spring up industrial colonies without smoke and without smokestacks; forests of glass tubes will extend over the plains, and glass buildings will rise everywhere; inside of these will take place the photochemical processes that hitherto have been the guarded secret of the plants, but that will have been mastered by human industry which will know how to make them even more abundant fruit than nature, for nature is not in a hurry and mankind is.'

Generally speaking, light can be used to efficiently and selectively induce chemical changes. It can be easily tuned and controlled, literally with a flick of a switch. Photochemistry also allows scientists to construct exotic, highenergy molecules with relative ease. Due to the specialised equipment and reaction conditions, however, chemical transformations with light have been widely ignored by the chemical industry. More than 90 years later, Ciamician's vision is yet to be realised.

Microreactors, otherwise known as microchannelled or microstructured reactors, have recently become widespread in research. Originally developed for analytical applications as the famous 'lab on a chip', these devices have also found promising uses in synthetic organic chemistry.

Since many commercially available microreactors are glass-based and transparent, they can be easily adopted for photochemical applications. Miniature light sources, such as light-emitting diodes, can be used and offer real



advantages over conventional light sources - they are small. energy efficient, come in a range of wavelengths and produce very little heat, thus reducing the need to cool the reaction. Because the reaction channels in a microreactor are shallow, light can penetrate even concentrated solutions. Solution flow rate controls the exposure to light and can be easily varied to rapidly optimise photochemical reactions. Additionally, the reactions can be monitored on-line, for example by analysing the effluent using a UV spectrometer. Microreactors can also be used in parallel to scaleup reactions, a process known as numbering up.

There are a number of different microreactor types available today. As their name suggests, serpentine channel reactors have long, snaking reaction channels, which range from several centimetres to more than a metre in length. The dwell-reactor produced by mikroglas, for example, is the size of an external floppy drive but its reaction channel is 1.15 metres long. The reactor consists

A glass microreactor (Dwell device, mikroglas) under a UV exposure panel (Luzchem). A five Eurocent coin is used to illustrate the size of the reactor

of a reaction channel and a second, cooling channel through which water flows. Another design is the falling film reactor, which generates a thin falling film of solution like a waterfall that passes by the light source. This device is especially advantageous for gas-liquid reactions, such as photooxidations or photohalogenations. Many researchers, however, continue to custom build their own reactors based on their needs and applications.

The photochemical transformations studied to date in microreactors include homogeneous reactions, such as photocyanation and photodecarboxylation; heterogeneous reactions between liquid and gaseous reagents, such as photooxygenations; and photocatalytic processes using semiconductors. In many cases, the selectivities and yields are better than those from large scale experiments, clearly demonstrating the feasibility and superiority of microphotochemistry.

Ciamician's vision may thus be realised in the form of a microchip, rather than the glass buildings he envisaged. By scaling down photochemical reactions using microreactors, photochemical reactions can be conveniently carried out in research laboratories, for example for finding and developing leads for drug discovery. In addition, numbering up, rather than scaling up, may enable photochemical products to be produced industrially.

Read more in 'Micro-photochemistry: photochemistry in microstructured reactors. The new photochemistry of the future?' in issue 11 of Photochemical & Photobiological

Sciences 2

References

1 G Ciamician, *Science*, 1912, **36**, 385

2 E E Coyle and M Oelgemöller, *Photochem. Photobiol. Sci.*, 2008, **7**, 1313 (DOI: 10.1039/ b808778d)

Essential elements

Board member wins Nobel Prize

The Nobel Prize in Chemistry 2008 has been awarded to Roger Tsien (below right), University of California, San Diego, US, a member of the editorial board for the upcoming RSC journal *Integrative Biology* (to be launched in January 2009), and colleagues for their work in the development of the gene marker green fluorescent protein (GFP).

Harp Minhas, editor of Integrative Biology, says: 'Congratulations to Professor Tsien, from all of us at the RSC. We are all immensely pleased that 2008 Nobel Prize winner Roger Tsien is an editorial board member for Integrative Biology; his work typifies the quality of material we are seeking in the development of biology through new tools and technologies.'

Derivatives of GFP are used in experiments to observe

Integrative Biology

Cuarterine to Locate than name to many

cell dynamics and behaviour – their fluorescent glow

allows scientists to

visualise processes inside cells.

Furthermore, as it is non-toxic to cells it can be used in live

cell (in vitro) studies meaning that real time analysis of cells is possible.

GFP is a protein first extracted from the jellyfish *Aequorea* victoria in the 1960s by Osamu Shimomura, who was jointly awarded this year's prize with Tsien and Martin Chalfie. Variants of GFP can fluoresce in different colours, allowing several different proteins

in a cell to be studied simultaneously.

Find out more about our new journal Integrative Biology at www.rsc.org/ ibiology

Did you know...

RSC Publishing has an extensive food science book list comprised of a superb range of monographs, textbooks, professional references and popular science titles - all related to food science and technology. Our exclusive food science titles cater for scientists at all levels and also incorporate many of the food science subdisciplines such as food safety, food preservation and food microbiology. The classic, best selling textbook Food: The Chemistry of its Components 5th Edition is the latest title to join RSC Publishing's rapidly expanding food science book list.

FOOD

The Chemistry of its Components

Tom Coultate



This textbook has been fully revised and updated and includes a foreword written by Heston Blumenthal. Look out for other exciting new food science books in 2009 such as *Kitchen Chemistry* (new volume), *Handbook of Culture Media for Food* and *Water Microbiology and Nanotechnologies in Food*.

For more information visit www.rsc.org/books

The Royal Society of Chemistry takes reasonable care in the preparation of this publication but does not accept liability for the consequences of any errors or omissions. The RSC is not responsible for individual opinions expressed in *Chemical Technology*. Content does not necessarily express the views or recommendations of the RSC.

Royal Society of Chemistry: Registered Charity No. 207890.



Announcing Labon a Chip prize winners

Lab on a Chip, the miniaturisation journal for chemistry, biology and bioengineering, has yet again shown extensive community support by sponsoring some of the most prestigious prizes in the miniaturisation field. At this year's u-TAS meeting in San Diego the journal, together with Corning Inc., awarded the 'Pioneers in Miniaturisation Prize' to Patrick Doyle, professor at the department of chemical engineering at MIT, US. Jean-Louis Viovy from the Institute Curie comments on Doyle's

Chemical Technology (ISSN:1744-1560) is published monthly by the Royal Society of Chemistry, Thomas Graham House, Science Park, Milton Road, Cambridge UK CB4 OWF. It is distributed free with Chemical Communications, Journal of Materials Chemistry, The Analyst, Lab on a Chip, Journal of Atomic Absorption Spectrometry, Green Chemistry, CrystEngComm, Physical Chemistry Chemical Physics, Energy & Environmental Science and Analytical Abstracts. Chemical Technology can also be purchased separately. 2008 annual subscription rate: £199; US \$396. All orders accompanied by payment should be sent to Sales and Customer Services, RSC (address above). Tel +44 (0) 1223 432360, Fax +44 (0) 1223 426017 Email: sales@rsc.org

work: '[Patrick] developed the "stop-flow lithography" technological platform, which I consider a major breakthrough in microfluidics.'

Lab on a Chip also awarded the 'Widmer Young Researcher Poster Award' to Maged Fouad for best poster and presentation. Among 589 candidates, this poster titled 'Nanotechnology meets plant biotechnology: carbon nanotubes deliver DNA and incorporate into the plant cell structure' caught the judges' eyes.

A new award named 'Art in

Editor: Joanne Thomson

Deputy editor: Michael Spencelayh

Associate editors: Celia Gitterman, Nina Notman
Interviews editor: Elinor Richards

Web editors: Nicola Convine, Michael Townsend, Debora Giovanelli

Essential elements: Daniel Bradnam, Kathrin Hilpert, and Rebecca Jeeves

Publishing assistant: Jackie Cockrill Publisher: Graham McCann Science' recognised the aesthetic value in scientific illustrations. 'The winner, Yu Wen Huang (Texas A & M University) clearly understood the principles of this award and produced an image that was reminiscent of a tall city building seen in an early morning fog. The picture is an optical effect generated by concentrated double-stranded DNA in the vicinity of a 50 micrometre wide electrode inside a microchannel,' comments Harp Minhas, editor of Lab on a Chip, who proudly presented all awards to the

Apart from fair dealing for the purposes of research or private study for non-commercial purposes, or criticism or review, as permitted under the Copyright, Designs and Patents Act 1988 and the copyright and Related Rights Regulations 2003, this publication may only be reproduced, stored or transmitted, in any form or by any means, with the prior permission of the Publisher or in the case or reprographic reproduction in accordance with the terms of licences issued by the Copyright Licensing Agency in the UK.

US copyright law is applicable to users in the